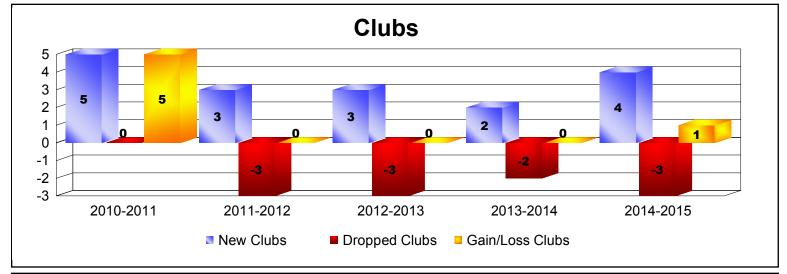
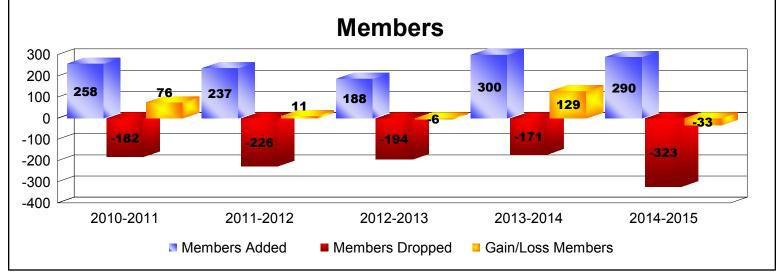
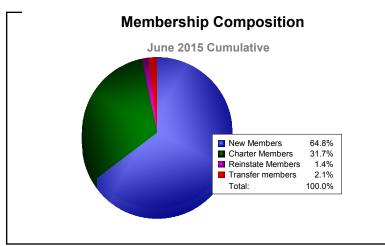
District B 2

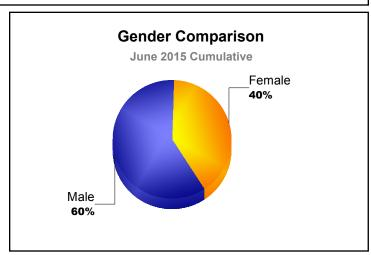
As of June 2015 Cumulative

Year	New Clubs	Dropped Clubs	Gain/ Loss Clubs	New Members	Charter Members	Reinstate Members	Transfer Members	Total Member Added	Total Members Dropped	Gain/ Loss Members
2010-2011	5	0	5	140	107	9	2	258	-182	76
2011-2012	3	-3	0	103	109	20	5	237	-226	11
2012-2013	3	-3	0	73	92	22	1	188	-194	-6
2013-2014	2	-2	0	230	52	17	1	300	-171	129
2014-2015	4	-3	1	188	92	4	6	290	-323	-33
Average	3	-2	1	147	90	14	3	255	-219	35









MBR0065 Page 1 of 1 7/23/2015 9:12:31AM